

ANTAU 2-WAY THERMOSTATIC SHOWER SYSTEM

SET.AU.220.210.CC

Components Included

- **VE.220** Thermostatic valve with integrated 2-way diverter
- TM.AU.220.CC Trim for 2-way thermostatic valve
- SH.04.0812.CC 8" x 12" rectangular stainless steel shower head
- WA.01.16.CC 16" wall mount shower arm with ½" female NPT connection
- BH.04.03.CC 27½" sliding shower bar with hose and 4-function hand shower (HS.04.03.CC)
- EC.01.01.CC Square brass elbow connector with ½" female NPT connection

Available Finishes

■ Chrome

Codes / Standards

- Uniform Plumbing Code (UPC®)
- ASME A112.18.1/CSA B125.1
- ASSE 1016

Warranty

- Valve & cartridge Limited lifetime warranty
- Components Limited lifetime warranty (see full warranty for details)

Please note that this shower kit is also available with a 4" ceiling arm (CA.03.04) & 8" ceiling arm (CA.03.08)

4" ceiling arm Configuration - **SET.AU220.214** 8" ceiling arm Configuration - **SET.AU.220.218**





ANTAU2-WAY THERMOSTATIC VALVE & TRIM

VT.AU.220.CC

Description

- VE.220 ½" thermostatic valve with 2-way diverter
- TM.AU.220.CC Trim for 2-way thermostatic valve
- 3 positions

Flow Rate

■ 6.1 gpm | 23 lpm | 60 psi

Cartridge

- CE.1401.TT cartridge
- CE.1710.DR diverter

Available Finishes

■ Chrome (CC)

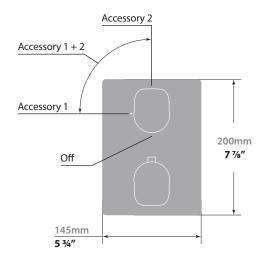
Codes / Standards

- Uniform Plumbing Code (UPC®)
- ASME A112.18.1/CSA B125.1
- ASSE 1016

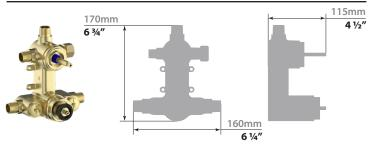
Warranty

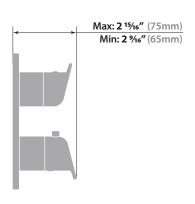
Limited lifetime warranty (see full warranty for details)





VE.220 - 2-Way Thermostatic Valve







2-WAY THERMOSTATIC VALVE

VE.220

Description

- Valve with thermostatic cartridge and 2-way diverter
- ½" male NPT connections

Flow Rate

■ 6.1 gpm | 23 lpm | 60 psi

Cartridge

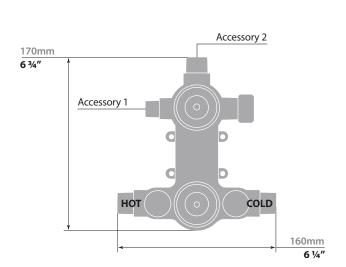
- CE.1401.TT cartridge
- CE.1710.DR diverter

Codes / Standards

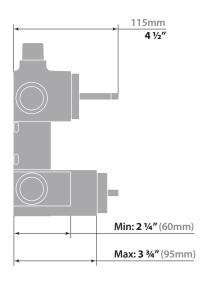
- Uniform Plumbing Code (UPC®)
- ASME A112.18.1/CSA B125.1
- ASSE 1016

Warranty

 Limited lifetime warranty (see full warranty for more details)









16" WALL ARM

WA.01.16

Description

- 16" wall mount shower arm with ½" female NPT connection
- Square pipe with rectangular escutcheon plate

Available Finishes

- Chrome (CC)
- Brushed Nickel (BN)
- Matte Black (MB)


(Model Pictured: Chrome)

Codes / Standards

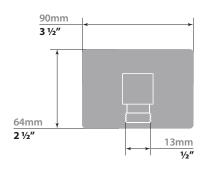
- Uniform Plumbing Code (UPC®)
- ASME A112.18.1/CSA B125.1

Warranty

■ Limited lifetime warranty (see full warranty for details)









8" x 12" RECTANGULAR SHOWER HEAD

SH.04.0812.CC

Description

- 8" x 12 " rectangular stainless steel shower head
- Anti-limescale technology

Flow Rate

■ 2 gpm | 7.6 lpm | 60 psi

Available Finishes


■ Chrome (CC)

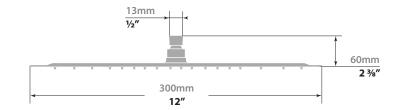
Codes / Standards

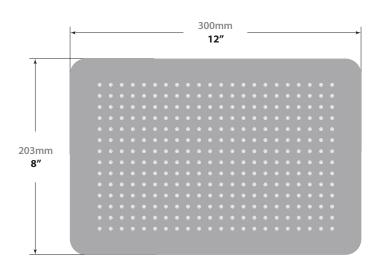
- Uniform Plumbing Code (UPC®)
- ASME A112.18.1/CSA B125.1

Warranty

Limited lifetime warranty (see full warranty for details)









ANTAU

SLIDING SHOWER BAR WITH HANDHOWER

BH.04.03.CC

Description

- **SB.04.27** 27½" sliding shower bar
- **HE.150** 59" hose
- HS.04.03 4-function hand shower

Flow Rate

■ 2 gpm | 7.6 lpm | 60 psi

Available Finishes

■ Chrome (CC)

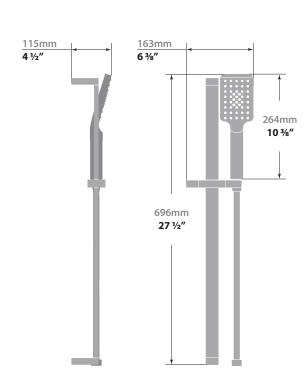
Codes / Standards

- Uniform Plumbing Code (UPC®)
- ASME A112.18.1/CSA B125.1
- ASSE 1016

Warranty

 Limited lifetime warranty (see full warranty for details)







SQUARE WALL SUPPLY ELBOW

EC.01.01

Description

■ Square brass elbow connector with ½" female NPT connection

Available Finishes

- Chrome (CC)
- Brushed Nickel (BN)
- Matte Black (MB)

(Model Pictured: Chrome)

Codes / Standards

- Uniform Plumbing Code (UPC®)
- ASME A112.18.1/CSA B125.1

Warranty

 Limited lifetime warranty (see full warranty for details)



