# **KOHLER**<sub>®</sub>

Artifacts™ 66-1/4" x 32-1/2" freestanding bath K-21000-PL

#### Features

- Freestanding design creates a striking focal point in your bathing area
- Integral lumbar support on both ends
- Safeguard<sup>®</sup> slip-resistant surface provides excellent traction underfoot
- Coordinates with Artifacts faucets and accessories

## Material

- KOHLER<sup>®</sup> enameled cast iron
- Black Plum interior and painted exterior

## Installation

- Requires K-204 claw feet or K-20027 base (sold separately)
- Freestanding

## **Required Products/Accessories**

K-204 ball-and-claw feet

or

K-20027 bath base for freestanding bath

#### **Recommended Products/Accessories**

K-7159 1-1/2" pop-up bath drain for freestanding baths K-23726 Drain treatment K-23725 Cast iron cleaner



## Codes/Standards

ASME A112.19.1/CSA B45.2 ASTM F462 IAPMO Certification

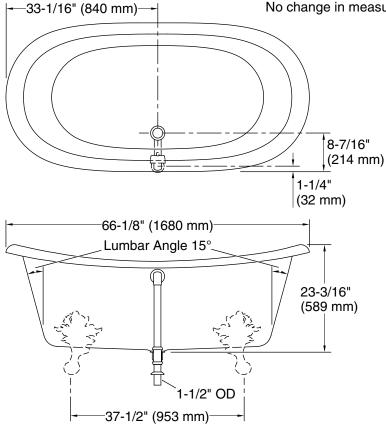
#### KOHLER<sup>®</sup> Enameled Cast Iron Bath and Shower Base Lifetime Limited Warranty

See website for detailed warranty information.





## Artifacts™ 66-1/4" x 32-1/2" freestanding bath K-21000-PL

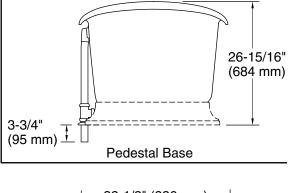


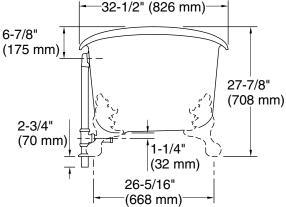
## **Technical Information**

All product dimensions are nominal.

Drain location:	Center
Basin area, bottom:	48-15/16" x 24-3/4" (1243 mm x
	629 mm)
Basin area, top:	58-11/16" x 27-13/16" (1491 mm x
	706 mm)
Weight:	396.2 lbs (179.7 kg)
Minimum floor load:	90 lbs/ft² (439.4 kg/m²)
Water depth:	14-3/8" (366 mm)
Water capacity:	69 gal (261.2 L)
Template:	1344921-7, not required, not included

#### No change in measurements if connected with drain illustrated. (K-7159)





#### Notes

Measure your actual product for rough-in details.

Install this product according to the installation instructions.

The hot water supply should be 70% of the capacity of the bath or greater. Installations will vary.

