



# 31-1/2" undermount double-bowl kitchen sink K-5691

### **Features**

- 36" minimum base cabinet width
- Large/medium bowls
- 9" (229 mm) depth provides generous workspace
- Includes installation hardware

### Material

Premium 18-gauge stainless steel

## Installation

Undermount

## **Recommended Products/Accessories**

11862 Sink Rack

11863 Sink Rack

K-6139 Sponge Caddy

K-8801 Sink drain and strainer with tailpiece

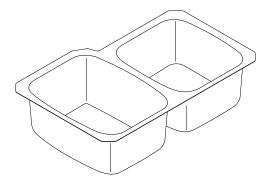
K-8799 Sink drain and strainer basket

K-23726 Drain treatment

K-23729 Stainless steel cleaner

## **Optional Products/Accessories**

K-11352 Disposal Flange with Stopper



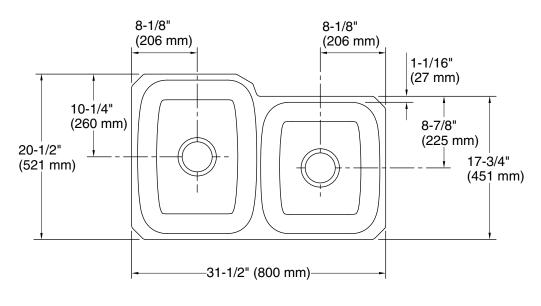
Codes/Standards ASME A112.19.3/CSA B45.4

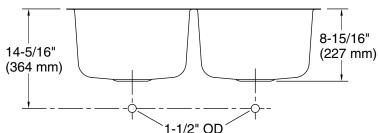
## **KOHLER® Stainless Steel Sinks Lifetime Limited Warranty**

See website for detailed warranty information.



# 31-1/2" undermount double-bowl kitchen sink K-5691







### **Technical Information**

All product dimensions are nominal.

Bowl configuration: Off-set Large/small Min. base cabinet 36" (914 mm)

width:

Bowl area (Left): Length: 14-3/16" (360 mm)

> Width: 18-7/16" (468 mm) Bowl depth: 8-11/16" (221 mm)

Water depth: 8-11/16" (221 mm)

Length: 14-3/16" (360 mm) Bowl area (Right):

Width: 15-11/16" (398 mm) Bowl depth: 8-11/16" (221 mm) Water depth: 8-11/16" (221 mm)

Drain hole: 3-5/8" (92 mm)

Template: Under-mount, 1357118-7, required, not

included

### **Notes**

Install this product according to the installation instructions.

NOTICE: Countertop manufacturer or cutter must use the current product template available at www.kohler.com, or by calling 1-800-4KOHLER. Kohler Co. is not responsible for cut-out errors when the incorrect cutout template is used.

