REAVES

201/4" RECTANGULAR DROP-IN SINK

☐ **6410STZ** Single Hole ☐ **6440STZ** 4" Center ☐ **6480STZ** 8" Center

PRODUCT SPECS

- Fine fireclay
- Rear overflow
- Template supplied
- Faucet not supplied

DIMENSIONS

515mm W x 440mm D x 190mm H 201/4" W x 173/8" D x 71/2" H

COMPLIANCE CERTIFICATIONS

Meets or exceeds the following:

- IAPMO cUPC
- ASME A112.19.2 / CSA B45.1
- ANSI A117.1 ADA Guideline
- NBC and OBC Section 3.8 barrier free design and CSA B651 Standard

SHIPPING

Cube 1.87 GW 27 lbs

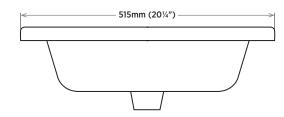


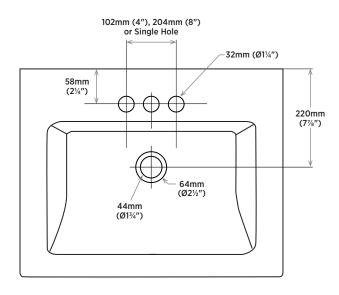
TO BE SPECIFIED

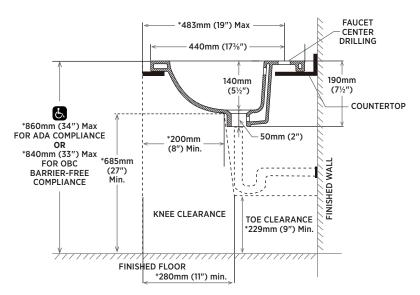
Colour:
Soft White

NOTES: Dimensions of fixtures are nominal and may vary within the range of tolerances established by ASME standard All219.2. These measurements are subject to change or cancellation. No responsibility is assumed for use of superseded or voided pages.

This product is designed to comply with ADA and OBC barrier free requirements, if installed according to the standard. It is the responsibility of the installer to comply with this standard prior to installation.







NOTE: *Starred measurements comply with ADA and OBC barrier free accessibility requirements.